		REVISIONS			
REV	ECO	DESCRIPTION	DATE	BY	APPR
A3	-	RELEASE NEW DWG FORMAT	26DEC13	JARRY	TOMMY
A4	-	ADD COLOR OPTION	23NOV20	LOUIE	TOMMY

TITLE

RECEPTACLE, 3 PIN, AT SERIES

DWG NO:

AT04-3P-XXX

REV:

* **A** sh:

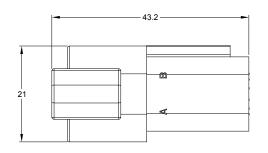
__

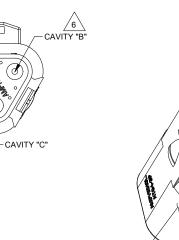
୍ତ

۲

\$

6



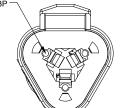


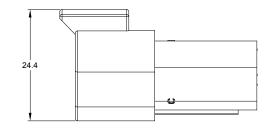
STANDARD MOLDED COLOR IS GREY. ADDITIONAL COLORS SHOWN IN PART NUMBER CHART ARE AVAILABLE VIA SPECIAL ORDER.

CAVITY "A" -

	SEE PART N	JMBER C	HART		REF: DT04-3P, DT04-3P-P004, DT04-3P-E004	
	PART N	IUMBER			DESCRIPTION	ITEM
QUANTITY			MAT	ERI/	LS LIST	
	WISE SPECIFIED	SIGN	ATURES	DATE	Amphor	
1) All dimensions a 2) Tolerances are	as follows:	DRAWN:	LOUIE	23NOV20	Ampher	101
1 PL DEC ±0.30 2 PL DEC ±0.15 3 PL DEC ±0.08	Fractions ±1/64 Angles ±1°	CHECKED:	ORION	24NOV20	Sine Systems - www.amphenol-s	sine.com
3) Note reference	- /x	ENGINEER:			44724 Morley Drive	
MATERIAL SPECIFICA	TIONS:	APPROVAL:	TOMMY	25NOV20	Clinton Township, MI 48036	
		CUSTOMER:			RECEPTACLE, 3 PIN, AT	SERIES
			3 IS SUPPLIED F			OEIGEO
PROCESS SPECIFICA	TIONS:	SPECIFICATIO SHOWN HERE THE AMPHENO OF REPRODUC	NS AND PERFO ON ARE THE PR DL CORPORATIO CTION ARE IMPL ARE SUBJECT TO	RMANCE DATA ROPERTY OF DN. NO RIGHTS LIED. ALL	B C- AT04-3P-XX	X A4
NEXT ASS'Y:			ING VARIATION		SCALE: NONE SHE	ET 1 OF 1

REQUIRES CONTACT RETENTION WEDGE AW3P





NOTES: UNLESS OTHERWISE SPECIFIED

1. MATERIAL: HOUSING: THERMOPLASTIC

SEAL: SILICONE RUBBER

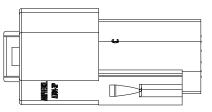
- 2. MODIFICATIONS: N/A
- 3. SPECIFICATIONS:
 - 3.1 CURRENT RATING: 13 AMPS
 - 3.2 OPERATING TEMPERATURE: -55°C TO +125°C
 - 3.3 DIELECTRIC WITHSTANDING VOLTAGE: LESS THAN 2 MILLIAMPS CURRENT LEAKAGE @ 1500 VOLTS AC.
 - 3.4 INSULATION RESISTANCE: 1000 MEGOHMS MIN @ 25°C.
 - 3.5 MOISTURE RESISTANCE:
 - IP68(1M OF WATER FOR A PERIOD OF 24 HOURS, MATED CONDITION) IP69K(MATED CONDITION) 3.6 MATING CYCLE DURABILITY: 100 CYCLES

 - 3.7 RoHS COMPLIANT
- 4. MATING PART: AT06-3S* RECEPTACLE (* = MODIFICATIONS AND COLORS)

5. ALL DIMENSIONS ARE FOR REFERENCE USE ONLY.

6 CONTACT SIZE AND REAR SEAL WIRE RANGE:

CONTACT	MIN. INSUL	MAX. INSUL	TYPICAL
SIZE	O.D.	O.D.	WIRE RANGE
16	2.24 mm (.088 in)	3.68 mm (.145 in)	



PART NUMBER CHART		
COLOR	PART NUMBER	
GREY	AT04-3P	
BLACK	AT04-3P-BLK	
BLUE	AT04-3P-BLU	
BROWN	AT04-3P-BRN	
GREEN	AT04-3P-GRN	
RED	AT04-3P-RED	
WHITE	AT04-3P-WHT	
YELLOW	AT04-3P-YEL	
ORANGE	AT04-3P-ORG	